





BERTRAM' FEEL THE RIDE. LIVE THE LEGEND.



Standard Bertram 511

Exterior Finish

- $\cdot \ \mathsf{Maxguard} \ (\ \mathsf{PREMIUM} \ \mathsf{ISO}\text{-}\mathsf{NPG} \ \mathsf{gelcoat} \)$
- Feature stripes painted with Dupont IMRON® paint
- BOMAR hatches powder coated to match gelcoat
- · Molded non-skid gelcoat deck surfaces
- Blister resistant vinyl ester resin in hull bottom skin coat

Hull, Deck and Flybridge Construction

- Hand laid composite structural bulkheads & web members
- Deck: hand laid molded fiberglass hull and sandwich construction to hull
- Flybridge: hand laid-up molded fiberglass and sandwich construction to deck
- Hull: hand laid-up molded fiberglass, solid bottom with cored hullsides, solid keel and chines
- Solid fiberglass hull bottom. Hull sides & superstructure laminated with high density foam.

Hull

- Ball seacocks on all underwater thruhull fittings, all with electrical bonding
- · Bertram dark blue waterline stripe
- Bottom paint with primer coat and I coat dark blue anti-fouling paint
- · Freshwater Tank: FRP
- Fuel Tank: FRP, zero trim effect (midship mounted) with fuel level sightglass
- Holding tank: with liquid level monitors and plumbed for dockside pump out
- · Linear exhaust muffler system
- Recessed transom swim/emergency steps
- · Recessed trim tabs, Electro-hydraulic
- Sump tank with automatic pump-out for shower and sink
- · Zincs, transom mounted

Deck

- Anchor locker
- Anchor windlass: electric with deck mounted foot controls
- · Anchor: Delta 55 lbs. with chain and line
- Anodized aluminum bow rail with burgee staff
- Bertram dark blue deck stripe with gold accent pin-stripe
- Cleats: 2 forward, 2 aft with transom hawse pipes, 4 springline
- Compressed heavy-duty white vinyl rubrail with solid stainless steel insert
- · Fuel fills, port and starboard
- Fuel fill alarm
- · Freshwater tank fill
- Hatches over engines for ease of engine access
- Powder coated aluminum handrails on pilaster
- Powder coated aluminum handrails over side windows

Cockpit

- Access hatches to lazarete, gasketed, scuppered, and dogged
- · Cable TV and telephone connections
- · Cockpit coaming padding
- · Cockpit Mezzanine Seating
- Dockside electrical connection,
 (1) 50 AMP/220V (Glenndinning CableMaster, standard)
- Dockside water connection with pressure reducing valve
- Doors, port and starboard, to conceal shore power inlets, dockside water inlet, faucets and switches
- Engine room access door, with ladder to engine room, lockable
- Fire extinguisher manual controls
- Flybridge ladder with acrylic steps
- Washdown, Freshwater
- · Washdown, Saltwater

- Cockpit Lighting
- Molded boarding steps (port and starboard)
- · Cockpit storage locker
- · Reinforcement for fighting chair
- · Removable fish box with macerator pump
- · Removable hatch to machinery room
- · Rod holders (4)
- Salon steps
- · Self-bailing cockpit with large scuppers
- · Stereo speakers, watertight
- Transom door and gate
- Transom fish box insulated, with overboard drain
- Under gunwale storage for boat hook and gaff

Flybridge

- Seating: Teak helm and companion pedestal seats
- · Seating: U-shaped lounge forward of helm
- Molded footrest for helm seat
- Storage: molded under lounge for life raft, console, molded portside storage
- · Stainless steel steering wheel
- · Stereo and VHF locker with plexiglass cover
- · Basic electronics
- Instrument panel with: tach, oil engine pressure, engine water temperature, gear, oil pressure, voltmeter, fuel level, switches and fireboy discharge indicator
- Systems monitors with audible alarms included in engine packageCompass
- AM/FM Stereo, CD player with watertight speakers
- Bertram dark blue flybridge stripe with gold accent pin-stripe
- Console handrails, port, starboard and forward
- · Distribution panel in locker
- · Electronic controls
- · International navigation lights
- Air horn

Engine Compartment and Fuel Systems

- Twin diesel turbo-charged, fresh water cooled main engines with marine gear, engine driven alternators, water separators/ fuel filters, & exhaust mufflers
- Acoustical and thermal insulation in the engine room
- · Vibration dampening isolators for engines
- Aguamet shafts
- Bronze rudders and struts
- · Dripless shaft seals
- · Dual fuel filters-main engines (4 total)
- · Air intake, hull sides
- Automatic/Manual blower system for engine room
- Bilge pumps (3), auto/manual
- Electric Hot Water Heater: 11 gal
- Emergency bilge water evacuation system, engine driven
- Emergency engine shut-down system
- Engine and machinery room lighting AC & DC
- Engine room access ladder (removable)
- Fixed fire extinguishing system for engine and machinery rooms with automatic and remote manual controls plus audible and visual discharge signals
- Fuel filters on generator supply
- Generator: 15.5 kW freshwater-cooled, remote start diesel generator with exhaust muffler and sound shield (Generator may not supply power for all standard, optional and owner-added equipment. Power management may be required.)
- · Hi gloss polyurethane finish
- · Hydraulic steering with power assist pump
- · Seacocks, heavy duty manganese bronze
- Seawater strainers for generator, air conditioning and saltwater washdown pump

Electrical Systems - Deckhouse

- 240V/120V AC input and main distribution panel with voltmeter, ammeter, generator controls, magnetic circuit breakers and shore power selector switches
- 24V/12V DC main distribution panel with voltmeter, ammeter, magnetic circuit breakers and batteries tester
- Alarm Monitor: bilge flood signal for three compartments, black water tank indicator light, high-heat signal in engine and machinery rooms
- · Electrical pump-out for toilet holding tank
- · Fresh water level gauge
- · Light fixtures, 120V AC/ 24V DC
- Radio and cable television system with antenna and shore connection
- · Telephone jacks with shore connection

Electrical Systems - Galley

- 240V/120V AC appliances distribution panel with magnetic circuit breakers
- 24V DC galley and cabins distribution panel
- GFI receptacles

Electrical Systems - Bridge

- 24V DC flybridge electronics accessory panel with magnetic circuit breakers in console
- 12V DC flybridge electronics accessory panel with magnetic circuit breakers in console
- Alarm Monitor: bilge flood signal for three compartments, high-heat signal in engine and machinery rooms
- Battery parallel switch, remote
- Ground fault circuit interrupter receptacles in console
- · Main engine control panel

Electrical Systems - Engine Room and Systems Room

- 24V DC batteries panel with switches for main engines and main battery disconnect switches
- 24V DC fuses for uninterrupted power to bilge pumps, fire and bilge flood monitors
- $\boldsymbol{\cdot}$ Air conditioning zoned with reverse cycle heat
- Batteries (4), heavy duty, 12VDC
- Battery chargers with thermal cutoff and switching system for complete integration and battery parrallel system for main engines and generator
- · Bonding system, galvanic and electrical
- · Converters (2) 50 amp 24V
- GFI receptacles
- · Light fixtures, 120V AC/24V DC

Deckhouse-Salon

- Aluminum salon door with frameless glass
- Fixed frameless windows with tinted safety glass, port and starboard
- Removable frameless windows with tinted safety glass, aft
- Cherry wood paneling with padded vinyl accents
- Vinyl headliner (Whisper Wall System)
- Wood blinds
- · Carpeting with acoustic padding
- Sofa
- Cocktail table
- Dry bar with bottle storage
- Entertainment center with color 26" LCD TV, CD/DVD player, CD changer, AM/FM stereo receiver and changer Cockpit speaker control
- Central vacuum system
- · Air conditioning electronic control
- Electrical distribution panels
- 120V AC receptacles
- Lighting, 120V AC and 24V DC

Deckhouse-Galley/Dinette

- · CORIAN® countertop and sink
- · Flooring, Amtico teak and holly
- Single lever hot and cold faucet
- 120V AC Sub-Zero refrigerator (4.9 cu ft./138 lts.) and freezer (5.1 cu ft./144 lts.) under counter drawer type
- Cooktop, three burners
- · Microwave oven
- · Storage cabinets & drawers
- Dinette, U-shaped with table
- · Lighting, 120V AC
- · Overhead rod storage compartment
- · Vinyl headliner

Companionway

- Carpeting
- Flush panel doors to staterooms, starboard head and laundry locker
- · Lighting 24V DC
- Awlgrip finished bilge storage compartment
- Vinyl headliner and wallcovering
- · Washer and dryer in locker with shelf

Master Stateroom

- Queen-sized berth with drawer storage beneath
- · Hullside window
- Mattress, foam with spread, pillows, and shams
- · Sheets/pillowcases, one set
- Mirrored aft bulkhead
- · Reading lights
- Entertainment center with 19" LCD TV AM/FM/CD/DVD/MP3 player
- Carpeting
- Hanging locker full height, lighted, cedar lined
- 120V AC receptacles
- · Air conditioning electronic control
- · Built in digital alarm clock
- · Lighting, 120V AC and 24V DC
- · Vinyl headliner and wallcovering

Starboard Guest Stateroom

- Hullside window
- Berths, twin, side by side with storage beneath
- Mattress, foam with spread, pillows, and shams
- · Sheets/pillowcases, one set for each berth
- Entertainment center with 19" LCD TV AM/FM/CD/DVD/MP3 player
- Hanging locker, cedar lined with automatic light
- · Nightstand with drawer
- · Reading lights
- Carpeting
- 120V AC receptacles
- · Air conditioning electronic control
- Built in digital alarm clock
- · Lighting, 120V AC and 24V DC
- · Vinyl headliner and wallcovering

Forward Guest Stateroom

- Queen-sized berth with drawer storage beneath
- Mattress, foam with spread, pillows, and shams
- · Sheets/pillowcases, one set
- Entertainment center with 19"
 LCD TV AM/FM/CD/DVD/MP3 player
- Hanging locker, cedar lined with automatic light (STBD only)
- · Hullside storage lockers
- Reading lights
- · Air conditioning electronic control
- Built in digital alarm clock
- Carpeting
- · Lighting, 120V AC / 24V DC
- 120V AC GFI receptacles
- · Opening hatch overhead with shade & screen
- · Vinyl headliner and wallcovering

Master Head

- CORIAN ® countertop and sink
- Flooring, Amtico teak and holly
- Stall shower with door & floor grate
- Tecma® electric toilet system (freshwater)
- Mirrored overhead
- Towel bar
- Vinyl wallcovering
- 120V AC GFI receptacles
- Exhaust blowers
- Lighting, 120V AC and 24V DC

Starboard Guest Head

- CORIAN® countertop and sink
- Vanity locker with sliding mirror panels
- Flooring, Amtico teak and holly
- Stall shower with door & floor grate
- Tecma® electric toilet system (freshwater)
- Mirrored overhead
- Towel bar
- Vinyl wallcovering
- 120V AC GFI receptacles
- Exhaust blowers
- Lighting, 120V AC and 24V DC

${\sf Coast}\,{\sf Guard}\,{\sf Mooring}\,{\sf and}\,$

Docking Equipment

- American flag
- Bertram burgee
- Docking lines braided nylon
- Fire extinguishers, portable
- Fog bell, 8''
- Life jackets (8)
- Life ring
- · Owner's manual

Bertram 511 OPTIONS

Cockpit Options

- · Cockpit shower, hot and cold
- · Cockpit Sole Teak
- · Fiberglass swim platform
- · Fighting Chair, Teak seat Large
- · Freezer in cockpit locker
- · Icemaker, Eskimo, for transom fishbox
- Mister System
- · Baitwell in cockpit locker

Flybridge Options

- · Helm and Companion teak seat, pair
- Power Actuated Electronics Console
- Electronic Side mount controls with matching wheel
- · Table on flybridge, fiberglass
- Cold plate for flybridge cold box
- Trolling Valves
- Remote control for fly bridge stereo in cockpit

Deck/Exterior

- · Underwater Lights across Transom, 110V (3)
- Underwater Lights across Transom, 24V (3)
- · Gelcoat Hull Color Bahama Blue
- · Gelcoat Hull Color Fighting Lady Yellow
- Bow Thruster
- · Video Ray Sport Edition (Factory Installed)
- · Video Ray Safety Edition (Factory Installed)

Engine Room/System Options

- Fuel Polisher System
- · Cable Master, Glendinning
- European Generator: 19 kW 50 HZ in lieu of STD
- · Generator: 23 kW 60HZ in lieu of STD
- Generator: Additional 15.5kW 60HZ (if no crew cabin)
- International Package (including European Specific Premium Audio Visual)
- · Oil Change System
- · Watermaker, 700 GPD with auto backflush
- · ARG Anti Roll Gyro System, (2) ARG 2000

Interior

- · Counter: Upgrade to granite
- Flooring: Upgrade carpet
- Forward Windows
- Lower Control Station (Forward Windows required)
- · Sheet Set, additional, one set for each berth
- Sofa: Convertible Sofa
- Sofa: Upgrade sofa to leather (inc. Throw Pillows)
- Sofa: Upgrade sofa to Ultra-leather (incl. Throw Pillows)
- Wet bar (Salon)


Audio/Visual

- · Salon Stereo System Bose
- · Salon Television 32" LCD



Technical Specifications


Size	Overall Length (w/bow pulpit) 54 ft. 10 in.	(16.73m)
	Hull Length (Standard ISO 8666)51 ft. 5 in.	(15.68m)
	Beam, Max	(4.93m)
	Drαft	(1.52m)
	Height Above Waterline, Maximum14 ft. 0 in.	(4.25m)
	Cockpit Square Feet145 sq. ft.	$(13.47 \mathrm{m}^2)$
Technical data	Displacement (lbs.)	(29.7 ton)
	Fuel Capacity (US Gal.)1,040	(3940 L)
	Fresh Water Capacity (US Gal.)185	(700 L)
	Holding Tank Capacity (US Gal.)55	(208 L)
Power	Standard EngineTwin MAN	V 10 1100 CP
i owei	-	
	Engine Option #1Twin CAT C-18 1050 HP	
	Engine Option #2Twin MAN V-12 CR 1360 HP	
Design	Styling & Internal Design Bertram Yacht/Zuccon International Project	



Bridge



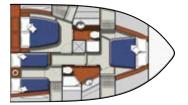
Bridge/Windshield Version



Salon



Staterooms









FEEL THE RIDE. LIVE THE LEGEND.

BERTRAM YACHT, INC. 3663 N.W. 21st Street, Miami, Florida 33142 Phone (305) 633-8011 Fax (305) 635-1388

Bertram Yacht, Inc. reserves the right to make changes at any time, without notice, in design, materials, colors, equipment, models and prices, and to discontinue models. Photographs are shown for illustrative purposes only, and may show items that are optional equipment, special decor or custom items.



Bertram Yacht supports the efforts of Guy Harvey's Ocean Foundation.

www.bertram.com